This is a marketing communication. Please refer to the prospectus/information document of the fund and to the KIID/KID (as applicable) before making any final investment decisions. For professional investors only.

For information purposes only, this presentation should not be used as a basis for investment decision.

Asset Management March 31, 2024



CSIF (IE) MSCI USA Blue UCITS ETF B USD

E	1. E	
Fund	inform	nation

Equity 2'868'423 Fund total net assets in USD	2'868'423'051					
Share class TNA, USD 2'868'423'051	Share class NAV, USD 204.08	Ongoing charges ¹ 0.09%				
MTD (net) return 3.15% Bench. 3.15%	OTD (net) return 10.34% Bench. 10.30%	YTD (net) return 10.34% Bench. 10.30%				

Fund details

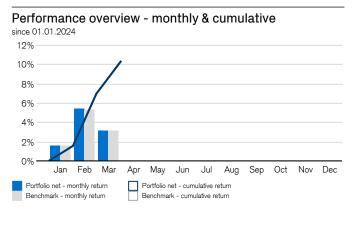
Investment Manager	Credit Suisse Asset Management (Schweiz) AG, Index Solutions Team
Fund launch date	13.03.2020
Share class launch date	13.03.2020
Share class	В
Share class currency	USD
Distribution policy	Accumulating
Fund domicile	Ireland
Benchmark	MSCI USA (NR)

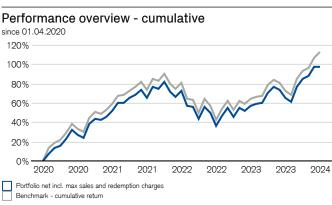
Investment Objective

The CSIF (IE) MSCI USA Blue UCITS ETF is a physically replicated, Irish based ETF. The investment objective is to replicate the reference index as closely as possible and to minimize performance deviations from the benchmark. The MSCI USA Index is designed to measure the performance of the large and mid cap segments of the US markets. The ETF is unhedged.

The fund follows the exclusion recommendations of the Swiss Association for Responsible Investments (www.svvk-asir.ch). The recommendations affect issuers whose conduct or products violate the normative criteria of SVVK-ASIR, e.g. violations of international conventions or production of controversial weapons. This fund is not a sustainable fund and it does not integrate any environmental, social and governance (ESG) considerations into its investment process. The fund does not meet Credit Suisse Asset Management (CSAM) Sustainable Investing Policy, nor any specific client or investor sustainability preferences.

Investing involves risk including the risk of loss of capital. Past performance does not predict future returns. Neither simulated nor historical performance is a reliable indicator for current or future performance.





Figures shown include the deduction of the maximum sales charge of 5% in the first year of investment and maximum redemption charge of 3% in the last year of investment.

Performance overview - monthly & YTD

since 01.01.2024, in %

	Jan	Feb	Mar	Apr	May	Jun	Jul	Aug	Sep	Oct	Nov	Dec	YTD
Portfolio net	1.54	5.34	3.15										10.34
Benchmark	1.53	5.32	3.15										10.30
Relative net	0.01	0.02	0.01										0.04

5 years

n/a

n/a

n/a

Annualized risk, in %

ITD

18.26

18.23

0.10

Performance overview

since 01.04.2020,	in %					
		Annualized	Returns			
	1 months	3 months	1 year	3 years	5 years	ITD
Portfolio net	3.15	10.34	29.89	10.41	n/a	20.94
Benchmark	3.15	10.30	29.67	10.30	n/a	20.78
Relative net	0.01	0.04	0.22	0.10	n/a	0.16

Performance overview - yearly rolling

	04-2020 - 03-2021	04-2021 - 03-2022	04-2022 - 03-2023	04-2023 - 03-2024
Portfolio net	58.95	13.65	-8.84	29.89
Portfolio net incl. max sales and redemption charges	51.38	13.65	-8.84	25.99
Benchmark	58.55	13.64	-8.93	29.67
Relative net	0.39	0.01	0.09	0.22

Figures shown include the deduction of the maximum sales charge of 5% in the first year of investment and maximum redemption charge of 3% in the last year of investment.

Asset breakdown by instrument currency

In % of total economic exposure

	Portfolio	Benchmark	Portfolio Benchmark
USD	100.00	100.00	
EUR	0.00	-	

Asset breakdown by GICS sector

In % of total economi	c exposure		
	Portfolio	Benchmark	Portfolic Benchmark
Information Technology	29.52	29.53	
Financials	13.05	13.03	
Health Care	12.28	12.26	
Consumer Discretionary	10.40	10.38	
Communication	8.96	8.96	
Industrials	8.90	9.06	
Consumer Staples	5.87	5.85	
Energy	4.00	3.99	
Materials	2.44	2.41	
Others	4.58	4.52	

Asset breakdown by MSCI country

In % of total economic exposure

Risk overview - ex post

1 year

13.93

13.89

0.07

3 years

17.86

17.81

0.09

since 01.04.2020, in %

Portfolio volatility

Tracking error

Benchmark volatility

	Portfolio	Benchmark	Por Bench
United States	99.95	99.98	
Others	0.05	0.02	

Asset breakdown by market capitalization

In % of total econo	mic exposure (in	n USD)	
	Portfolio	Benchmark	Portfolio Benchmark
5B-10B	0.53	0.50	
10B-20B	5.46	5.27	
20B-30B	4.72	4.67	
30B-50B	8.84	8.82	
50B-100B	13.48	13.46	
>100B	66.92	67.26	
Others	0.05	0.02	

Potential Risks

The ETF's risk and reward profile does not reflect the risk inherent in future circumstances that differ from what the ETF has experienced in the recent past. This includes the following events which are rare but can have a large impact.

- Liquidity risk: Assets cannot necessarily be sold at limited cost in an adequately short timeframe. Part of the ETF investments may be prone to reduced liquidity during certain circumstances.
- Operational risk: Deficient processes, technical failures or catastrophic events may cause losses.
- Political and Legal risks: Investments are exposed to changes of rules and standards applied by a specific country. This includes restrictions on currency convertibility, the imposing of taxes or controls on transactions, the limitations of property rights or other legal risks.

This section is not exhaustive, for more risks, please refer to the Prospectus.

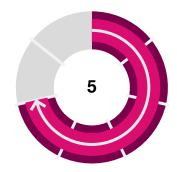
The product's investment objectives, risks, charges and expenses, as well as more complete information about the product, are provided in the prospectus and KIID (or relevant offering document), which should be read carefully before investing.

Investors may lose part or all of their invested amount.

The full offering documentation including complete information on risks may be obtained free of charge from a Credit Suisse client advisor, representative, or, where applicable, via Fundsearch (credit-suisse.com/fundsearch).

The investment promoted in this marketing material concerns the acquisition of units or shares in a fund and not of any underlying assets. The underlying assets are owned by the fund only.

Risk profile² PRIIP SRI



Larger values (up to 7) indicate higher risk while lower values (up to 1) indicate lower risk.

² The risk indicator assumes you keep the Product for 7 years. The actual risk can vary significantly if you redeem at an early stage and you may get back less. The Summary Risk Indicator is a guide to the level of risk of this Product compared to other products. It shows how likely it is that the Product will lose money because of movements in the markets. Be aware of currency risk if your reference currency differs from the currency of the Product. You may receive payments in a different currency, so the final return you will get depends on the exchange rate between the two currencies. Investors shall note that the Product may be exposed to further risks such as operational, counterparty, political, sustainability and legal risks that are not included in the Summary Risk Indicator. This Product does not include any protection from future market performance so you could lose some or all of your investment.

Top 10 positions

		In % of total economic exposure
GICS sector	Weight	Instrument Name ³
Information Technology	6.43%	MICROSOFT CORP
Information Technology	5.46%	APPLE INC
Information Technology	4.83%	NVIDIA CORP
Consumer Discretionary	3.63%	AMAZON COM INC
Communication	2.33%	META PLATFORMS INC CLASS A
Communication	1.93%	ALPHABET INC CLASS A
Communication	1.70%	ALPHABET INC CLASS C PAR
Health Care	1.36%	ELI LILLY
Information Technology	1.28%	BROADCOM INC
Financials	1.25%	JPMORGAN CHASE

Top 10 issuers

In % of total economic exposure	
Issuer name ³	Weight
MICROSOFT CORP	6.43%
APPLE INC	5.46%
NVIDIA CORP	4.83%
ALPHABET INC	3.63%
AMAZON.COM INC	3.63%
META PLATFORMS INC	2.33%
ELI LILLY AND COMPANY	1.36%
BROADCOM INC	1.28%
JPMORGAN CHASE & CO	1.25%
BERKSHIRE HATHAWAY INC	1.19%

Key risk figures		
	Portfolio	Benchmark
Number of securities	609	611

Key identifiers

Instrument Name	CSIF (IE) MSCI USA Blue UCITS ETF B USD
ISIN	IE00BJBYDR19
Valor no.	51552125
Benchmark	MSCI USA (NR)
Benchmark Bloomberg ticker	NDDUUS
Other share classes	IE00BJBYDR19

Risk overview - ex post

	3 years
	Portfolio
Beta	1.00

Key facts

Fund management company	pany Carne Global Fund Managers (Ireland) Limited	
UCITS	Yes	
SFDR Classification	Article 6	
Accounting year end	31. March	
Securities lending	No	
Replication methodolgy	physical / optimized (equities) / sampled (bonds)	
Subscription notice period	daily	
Subscription settlement period	T + 2	
Redemption notice period	daily	
Redemption settlement period	T + 2	
Cut-off time	15:00 GMT	
Swinging single pricing (SSP*)	no swing NAV	

Identifier by exchange

-	U			
	Borsa Italiana	SIX Swiss Exchange	Xetra	
Bloomberg ticker	CMXUS IM	CMXUS SW	CSY1 GY	
RIC	CMXUS.MI	CMXUS.S	CSY1.DE	
iNAV Bloomberg	INUSESG	INCMXUS	INCMXUS	
iNAV Reuters	USESGiv.P	CMXUSiv.P	CMXUSiv.P	
Trading currency	EUR	USD	EUR	

Glossary

Accumulating	Indicates a regular reinvestment of the dividends received in the portfolio itself
Beta	A measure of the volatility, or systematic risk, of a single security or fund in comparison to the market as a whole.
Distribution policy	Indicates whether the ETF distributes or reinvests the dividends received from underlying securities (Accumulating)
Ex post	Refers to metrics based on historical data
GICS	Global Industry Classification Standard
ITD	Inception-to-date
MTD	Month-to-date
NAV	Net Asset Value
Ongoing Charges	The calculation of the ongoing charge is based on the Committee of European Securities Regulators/10-674 Directive. For a maximum of 12 months from fund fiscal year end and since inception, the ongoing charges figure is based on estimated expenses. After that, the ongoing charges correspond to the TER of the last annual report. It excludes performance fees and portfolio transaction costs, except in the case of an entry/exit charge paid by the fund when buying or selling shares/units in another collective investment undertaking.
QTD	Quarter-to-date
Sustainable Finance Disclosure Regulation (SFDR)	Regulation (EU) 2019/2088 of the European Parliament and of the Council of 27 November 2019 on sustainability-related disclosures in the financial services sector
TNA	Total Net Assets
Tracking error	Measure of the deviation of the return of a fund compared to the return of a benchmark over a fixed period of time.
YTD	Year-to-date

Warning statements

Asset breakdown	Indicative allocation may change over time. All holdings are shown strictly for information purposes only and do not constitute investment recommendations of Credit Suisse. Please note that this does not constitute an offer or a solicitation to buy or sell any interest or any investment.
Performance start date	Performance calculation and presentation start with the first full month of an invested strategy. This can lead to a difference in launch and performance start dates.
PRIIP SRI	The Summary Risk Indicator is a guide to the level of risk of this Product compared to other products. It shows how likely it is that the Product will lose money because of movements in the markets.

Want to learn more? Visit: https://credit-suisse.com/fundsearch

Important information

Source: Credit Suisse, unless otherwise specified

MSCI information was used herein; ©2024 MSCI and/or its affiliates. Used with permission all rights reserved; see msci.com/disclaimer.

This material constitutes marketing material of Credit Suisse AG and/or its affiliates (hereafter "CS").

This material does not constitute or form part of an offer or invitation to issue or sell, or of a solicitation of an offer to subscribe or buy, any securities or other financial instruments, or enter into any other financial transaction, nor does it constitute an inducement or incitement to participate in any product, offering or investment.

This marketing material is not a contractually binding document or an information document required by any legislative provision.

Nothing in this material constitutes investment research or investment advice and may not be relied upon. It is not tailored to your individual circumstances, or otherwise constitutes a personal recommendation, and is not sufficient to take an investment decision.

The information and views expressed herein are those of CS at the time of writing and are subject to change at any time without notice. They are derived from sources believed to be reliable CS provides no guarantee with regard to the content and completeness of the information and where legally possible does not accept any liability for losses that might arise from making use of the information. If nothing is indicated to the contrary, all figures are unaudited. The information provided herein is for the exclusive use of the recipient.

The information provided in this material may change after the date of this material without notice and CS has no obligation to update the information.

This material may contain information that is licensed and/or protected under intellectual property rights of the licensors and property right holders. Nothing in this material shall be construed to impose any liability on the licensors or property right holders. Unauthorised copying of the information of the licensors or property right holders is strictly prohibited.

The full offering documentation including, the prospectus or offering memorandum, the Key Investor Information Document (KID), the Key Information Document (KID), the fund rules, as well as the annual and bi-annual reports ("Full offering documentation"), as the case may be, may be obtained free of charge in one of the languages listed below from the legal entity/entities indicated below and where available via FundSearch (credit-suisse.com/fundsearch).

Information on your local distributors, representatives, information agent, paying agent, if any, and your local contacts in respect of the investment product(s) can be found below

The only legally binding terms of any investment product described in this material, including risk considerations, objectives, charges and expenses are set forth in the prospectus, offering memorandum, subscription documents, fund contract and/or any other fund governing documents. For a full description of the features of the products mentioned in this material as well as a full description of the opportunities, risks, and costs associated with the respective products, please refer

to the relevant underlying securities prospectuses, sales prospectuses, or other additional product documents, which we will be pleased to provide to you at any time upon request.

The investment promoted in this marketing material concerns the acquisition of units or shares in a fund and not of any underlying assets. The underlying assets are owned by the fund only.

This material may not be forwarded or distributed to any other person and may not be reproduced. Any forwarding, distribution or reproduction is unauthorized and may result in a violation of the U.S. Securities Act of 1933, as amended (the "Securities Act"). The securities referred to herein have not been, and will not be, registered under the Securities Act, or the securities laws of any states of the United States and, subject to certain exceptions, the securities may not be offered, pledged, sold or otherwise transferred within the United States or to, or for the benefit or account of, U.S. persons.

In addition, there may be conflicts of interest with regard to the investment.

In connection with the provision of services, Credit Šuisse AG and/or its affiliates may pay third parties or receive from third parties, as part of their fee or otherwise, a one-time or recurring fee (e.g., issuing commissions, placement commissions or trailer fees).

Prospective investors should independently and carefully assess (with their tax, legal and financial advisers) the specific risks described in available materials, and applicable legal, regulatory, credit, tax and accounting consequences prior to making any investment decision.

The alternative investment fund manager or the (UCITS) management company, as applicable, may decide to terminate local arrangements for the marketing of the shares/units of a fund, including terminating registrations or notifications with the local supervisory authority. A summary of investor rights for investing into European Economic Area domiciled investment funds managed or sponsored by Credit Suisse Asset Management can be obtained in English via

www.credit-suisse.com/am/regulatory-information, local laws relating to investor rights may apply.

Paying and Information Agent in Germany: Marcard, Stein & Co AG, Ballindamm 36, 20095 Hamburg, Germany

Copyright © 2024 CREDIT SUISSE. All rights reserved.